| RevNo | Revision note | Date | Name | Checker |
|---|---|---|---|---|
| 1 | | | | |
| 2 | | | | |
| 3 | | | | |
| 4 | | | | |

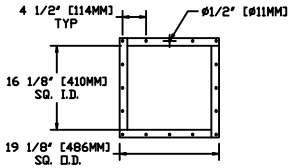


STANDARD DISCHARGE (NOT TO SCALE)

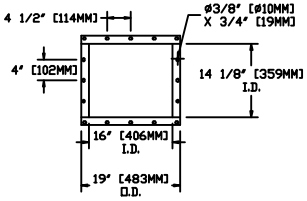


INLET (NOT TO SCALE)

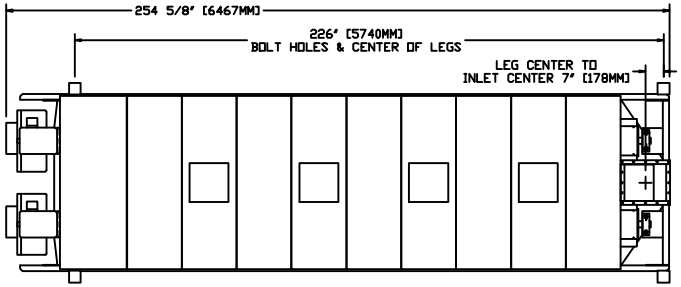


PLAN VIEW

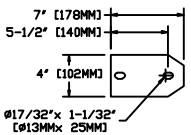


STANDARD LEG PAD

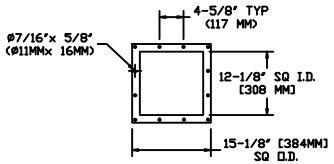


STANDARD ROOF PORT (NOT TO SCALE)

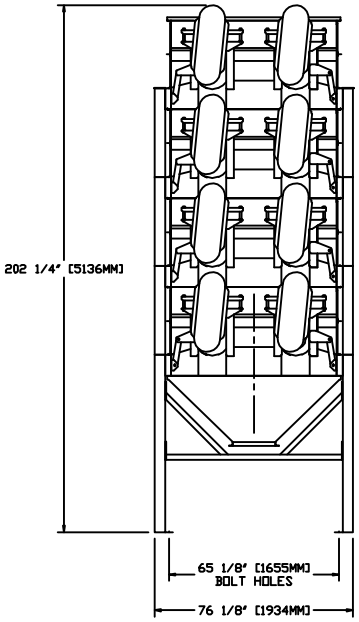


DRIVE END VIEW

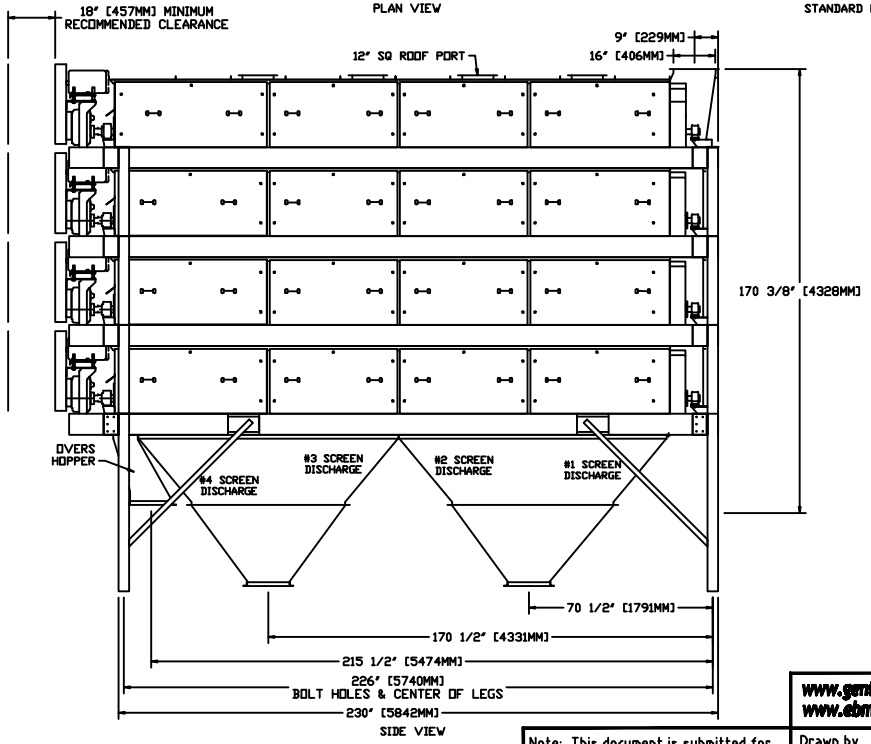


SIDE VIEW

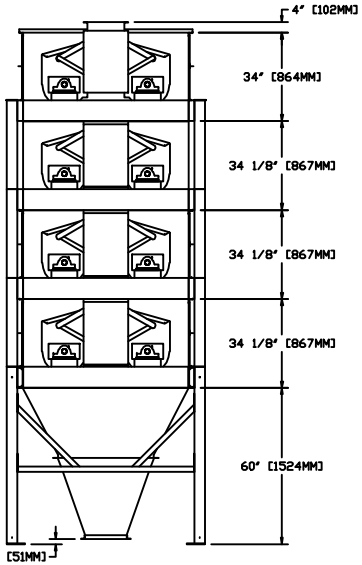


INLET END VIEW

NOTES:

1. STANDARD CENTER DRAW HOPPERS & LEGS SHOWN. OTHER LEGS & HOPPERS ARE AVAILABLE ACCORDING TO CUSTOMER NEEDS. SIDE DRAW HOPPERS ARE OPTIONAL.

2. DIMENSIONS SUBJECT TO CHANGE.

APPROVAL SIGNATURES:

CUSTOMER: _____

CONTRACTOR: _____

Note: This document is submitted for consideration only! Not for copy or for competitive purposes. This document and all information thereon remain the property of EBM Mfg Inc, 1014 Sherwood Road, Norfolk, NE. 68701. All rights of design or invention are reserved.

www.gentleroll.com
www.ebmmanufacturing.com
EBM MANUFACTURING, INC.
NORFOLK, NE 68701

| Drawn by | Checked by | Printed | Scale (11"x17") |
|---|---|---|---|
| RAZ 05-13-2008 | | May 13, 2008 | NTS |

EBM GENTLE ROLL

MODEL 24D4-4-HBC STANDARD INLET

Drawing No.: 24D4-4-HBC

FILE: F:□EBM MFG□CAD□GENTLE□Reference CAD□24D4-4-HBC combined hoppers 1+2 and 3+4.dwg